

GOOD-ARK Electronics

5000W,10 - 58V Transient Voltage Suppressors

Features

- Very fast response time
- Glass passivated junction
- Moisture sensitivity: level 1, per J-STD-020
- Available in unidirectional and bidirectional
- Plastic package has underwriters Laboratory
 Flammability Classification 94V-0
- Halogen-free according to IEC 61249-2-21 definition
- 5000 W peak pulse power capability with a 10/1000 µs waveform
- AEC-Q101 qualified





Applications

- SMPS
- Adapters
- Monitor

| Absolute Maximum Ratings (T _A =25°C unless otherwise noted) | | | | | | |
|--|------------------|----------------|------|--|--|--|
| Parameter | Symbol | Ratings | Unit | | | |
| Peak power dissipation with a 10/1000us waveform | P _{PPM} | 5000 | W | | | |
| Peak pulse current with a 10/1000us waveform | ІРРМ | See Next Table | Α | | | |
| Power dissipation, on infinite heat sink at T _L =75°C | P _D | 5 | W | | | |
| Peak forward surge current, 8.3ms single half-sine wave | I _{FSM} | 300 | Α | | | |
| Typical Thermal Resistance , Junction to Ambient | R _{0JA} | 65 | °C/W | | | |
| Typical Thermal Resistance , Junction to Case | Rejc | 10 | °C/W | | | |
| Typical Thermal Resistance , Junction to Lead | Rejl | 15 | °C/W | | | |
| Operating junction and storage temperature range | TJ, Tstg | -55 to +150 | °C | | | |



A5.0SMCJ10A thru A5.0SMCJ58CA GOOD-ARK Electronics

| Electrical Characteristics (TA = 25 °C unless otherwise noted) | | | | | | | | | | |
|--|---------------------|---------|------|---------------------------|------|----------------------------------|-------------------------------------|--|--|---|
| | | Marking | | Breakdown | | | Stand | Maximum | Maximum | Maximum |
| | Part Number (Bi) | UNI | ВІ | Voltage VBR (Volts) | | Test Current I _T (mA) | off Voltage V _{WM} (Volts) | reverse leakage at VWM I _D | Peak Pulse Current I _{ppM} | Clamping Voltage at I _{PPM} |
| | | | | Min | Max | | (VOIIS) | (µA) | (A) | V _C (Volts) |
| A5.0SMCJ10A | A5.0SMCJ10CA | AJDX | AKDX | 11.1 | 12.3 | 10.0 | 10 | 5.0 | 294.1 | 17.0 |
| A5.0SMCJ11A | A5.0SMCJ11CA | AJDZ | AKDZ | 12.2 | 13.5 | 10.0 | 11 | 5.0 | 274.7 | 18.2 |
| A5.0SMCJ12A | A5.0SMCJ12CA | AJEE | AKEE | 13.3 | 14.7 | 10.0 | 12 | 5.0 | 252.0 | 19.9 |
| A5.0SMCJ13A | A5.0SMCJ13CA | AJEG | AKEG | 14.4 | 15.9 | 10.0 | 13 | 5.0 | 233.0 | 21.5 |
| A5.0SMCJ14A | A5.0SMCJ14CA | AJEK | AKEK | 15.6 | 17.2 | 10.0 | 14 | 5.0 | 216.0 | 23.2 |
| A5.0SMCJ15A | A5.0SMCJ15CA | AJEM | AKEM | 16.7 | 18.5 | 1.0 | 15 | 5.0 | 205.0 | 24.4 |
| A5.0SMCJ16A | A5.0SMCJ16CA | AJEP | AKEP | 17.8 | 19.7 | 1.0 | 16 | 5.0 | 193.0 | 26.0 |
| A5.0SMCJ17A | A5.0SMCJ17CA | AJER | AKER | 18.9 | 20.9 | 1.0 | 17 | 5.0 | 181.0 | 27.6 |
| A5.0SMCJ18A | A5.0SMCJ18CA | AJET | AKET | 20.0 | 22.1 | 1.0 | 18 | 5.0 | 172.0 | 29.2 |
| A5.0SMCJ20A | A5.0SMCJ20CA | AJEV | AKEV | 22.2 | 24.5 | 1.0 | 20 | 5.0 | 155.0 | 32.4 |
| A5.0SMCJ22A | A5.0SMCJ22CA | AJEX | AKEX | 24.4 | 26.9 | 1.0 | 22 | 5.0 | 141.0 | 35.5 |
| A5.0SMCJ24A | A5.0SMCJ24CA | AJEZ | AKEZ | 26.7 | 29.5 | 1.0 | 24 | 5.0 | 129.0 | 38.9 |
| A5.0SMCJ26A | A5.0SMCJ26CA | AJFE | AKFE | 28.9 | 31.9 | 1.0 | 26 | 5.0 | 119.0 | 42.1 |
| A5.0SMCJ28A | A5.0SMCJ28CA | AJFG | AKFG | 31.1 | 34.4 | 1.0 | 28 | 5.0 | 110.0 | 45.4 |
| A5.0SMCJ30A | A5.0SMCJ30CA | AJFK | AKFK | 33.3 | 36.8 | 1.0 | 30 | 5.0 | 103.0 | 48.4 |
| A5.0SMCJ33A | A5.0SMCJ33CA | AJFM | AKFM | 36.7 | 40.6 | 1.0 | 33 | 5.0 | 93.9 | 53.3 |
| A5.0SMCJ36A | A5.0SMCJ36CA | AJFP | AKFP | 40.0 | 44.4 | 1.0 | 36 | 5.0 | 86.1 | 58.1 |
| A5.0SMCJ40A | A5.0SMCJ40CA | AJFR | AKFR | 44.4 | 49.1 | 1.0 | 40 | 5.0 | 77.6 | 64.5 |
| A5.0SMCJ43A | A5.0SMCJ43CA | AJFT | AKFT | 47.8 | 52.8 | 1.0 | 43 | 5.0 | 72.1 | 69.4 |
| A5.0SMCJ45A | A5.0SMCJ45CA | AJFV | AKFV | 50.0 | 55.3 | 1.0 | 45 | 5.0 | 68.8 | 72.7 |
| A5.0SMCJ48A | A5.0SMCJ48CA | AJFX | AKFX | 53.3 | 58.9 | 1.0 | 48 | 5.0 | 64.6 | 77.4 |
| A5.0SMCJ51A | A5.0SMCJ51CA | AJFZ | AKFZ | 56.7 | 62.7 | 1.0 | 51 | 5.0 | 60.7 | 82.4 |
| A5.0SMCJ54A | A5.0SMCJ54CA | AJGE | AKGE | 60.0 | 66.3 | 1.0 | 54 | 5.0 | 57.4 | 87.1 |
| A5.0SMCJ58A | A5.0SMCJ58CA | AJGG | AKGG | 64.4 | 71.2 | 1.0 | 58 | 5.0 | 53.5 | 93.6 |

Note:

1. The thermal resistance from junction to ambient, case or lead, mounted on P.C.B with 8×8mm copper pads



GOOD-ARK Electronics

Ratings and Characteristics Curves

(TA = 25°C unless otherwise noted)

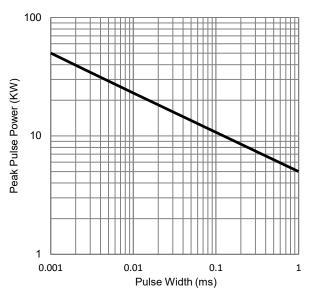


Fig.1 -Peak Pulse Power Derating Curve

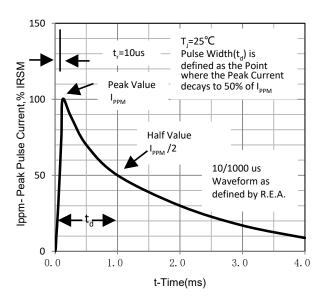


Fig.3 - Pulse Waveform

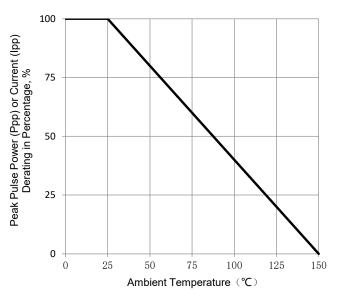


Fig.2 - Pulse Power vs Ambient Temperature

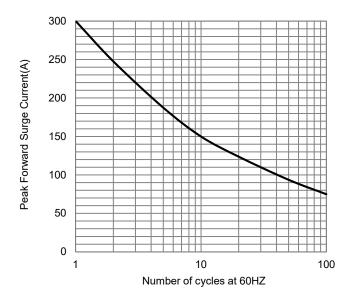


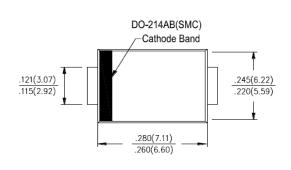
Fig.4 - Maximum Non-Repetitive Surge Current

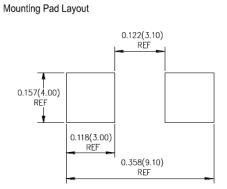
GOOD-ARK Electronics

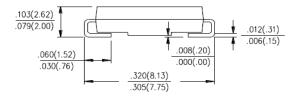
Package Outline Dimensions

in inches (millimeters)

SMC (DO-214AB)







Revision History

| Document Version | Date of release | Description of changes |
|------------------|-----------------|------------------------|
| Rev.A | 2021.08.21 | Released Datasheet |
| Rev.B | 2023.10.23 | Modify document format |



GOOD-ARK Electronics

Disclaimers

These materials are intended as a reference to assist our customers in the selection of the Suzhou Good-Ark product best suited to the customer's application; they do not convey any license under any intellectual property rights, or any other rights, belonging to Suzhou Good-Ark Electronics Co., Ltd.or a third party.

Suzhou Good-Ark Electronics Co., Ltd. assumes no responsibility for any damage, or infringement of any thirdparty's rights, originating in the use of any product data, diagrams, charts, programs, algorithms, or circuit application examples contained in these materials.

All information contained in these materials, including product data, diagrams, charts, programs and algorithms represents information on products at the time of publication of these materials, and are subject to change by Suzhou Good-Ark Electronics Co., Ltd. without notice due to product improvements or other reasons. It is therefore recommended that customers contact Suzhou Good-Ark Electronics Co., Ltd. or an authorized Suzhou Good-Ark Electronics Co., Ltd. for the latest product information before purchasing a product listed herein. The information described here may contain technical inaccuracies or typographical errors. Suzhou Good-Ark Electronics Co., Ltd. assumes no responsibility for any damage, liability, or other loss rising from these inaccuracies or errors. Please also pay attention to information published by Suzhou Good-Ark Electronics Co., Ltd. by various means, including our website home page.

(http://www.goodark.com)

When using any or all of the information contained in these materials, including product data, diagrams, charts, programs, and algorithms. Please be sure to evaluate all information as a total system before making a final decision on the applicability of the information and products. Suzhou Good-Ark Electronics Co., Ltd. assumes no responsibility for any damage, liability or other loss resulting from the information contained herein.

The prior written approval of Suzhou Good-Ark Electronics Co., Ltd. is necessary to reprint or reproduce in whole or in part these materials.

Please contact Suzhou Good-Ark Electronics Co., Ltd. or an authorized distributor for further details on these materials or the products contained herein.